
Ruth Toor and Hilda K. Weisburg

# BEING GINDISPENSABLE

A School Librarian's Guide to Becoming an Invaluable Leader



# BEINGINDISPENSABLE

A School Librarian's Guide to Becoming an Invaluable Leader

Ruth Toor and Hilda K. Weisburg

American Library Association Chicago 2011

www.alastore.ala.org

While extensive effort has gone into ensuring the reliability of the information in this book, the publisher makes no warranty, express or implied, with respect to the material contained herein.

© This paper meets the requirements of ANSI/NISO Z39.48-1992 (Permanence of Paper).

#### Library of Congress Cataloging-in-Publication Data

Toor, Ruth, 1933-

Being indispensable : a school librarian's guide to becoming an invaluable leader / Ruth Toor and Hilda K. Weisburg.

p. cm.

Includes bibliographical references and index.

ISBN 978-0-8389-1065-8 (alk. paper)

1. School libraries—United States—Administration. 2. Instructional materials centers United States—Administration. 3. School libraries—Aims and objectives. 4. School libraries—Public relations. 5. School libraries—Evaluation. 6. Leadership. I. Weisburg, Hilda K., 1942- II. Title.

Z675.S3T5847 2011 025.1'978—dc22

2010014055

© 2011 by the American Library Association. Any claim of copyright is subject to applicable limitations and exceptions, such as rights of fair use and library copying pursuant to Sections 107 and 108 of the U.S. Copyright Act. No copyright is claimed in content that is in the public domain, such as works of the U.S. government.

ISBN: 978-0-8389-1065-8

Printed in the United States of America 15 14 13 12 11 5 4 3 2 1

Cover design by Karen Sheets de Gracia Illustrations by Jill Davis Text design in Shannon and Sabon by Kirstin Krutsch Ruth Toor is a consultant after retiring from her job of twenty-nine years as the school librarian at Southern Boulevard School in Chatham, N.J. Having been president of the American Association of School Librarians (AASL) and a member of ALA Council, she still works actively on ALA, AASL, and ALSC committees. During her AASL presidency, she was its representative to the National Forum for History Standards and helped critique the National Social Studies and English/Language Arts Standards. She was also a member of the Implementation Committee for *Information Power: Building Partnerships for Learning*, the former AASL National Standards. She is an Internship Adviser for Professional Development Studies at Rutgers University's School of Communication and Information. She was honored with the President's Award as well as the Lifetime Membership Award of the New Jersey Association of School Librarians (NJASL). She earned her BA at the University of Delaware—where she was inducted into the Alumni Wall of Fame—and her MLS at Rutgers.

Hilda Weisburg retired as library media specialist at Morristown High School in Morristown, N.J., in 2004. She has taught graduate courses at William Paterson University and Rutgers University. A past president of NJASL, she is the association's delegate to AASL's Affiliate Assembly, on which she has served as chair and Region II director. Currently, she is a member of the ALA Literacy Committee and the ALA/CBC (Children's Book Council) Joint Committee. She is the chair of the 2010 National Institute (Fall Forum). She has given presentations at AASL and state library media conferences and given staff development workshops for many school districts. In addition, she has been a library consultant for several New Jersey districts. With Ruth Toor, she has written thirteen books for librarians, the most recent being *New on the Job: A School Library Media Specialist's Guide to Success*. The duo has been writing and editing the *School Librarian's Workshop* since 1980.

# CONTENTS

	Int	troduction	IX
PART I	K	nowing Who You Are	1
	1	What's Your Mission?	3
	2	What Makes a Leader?	15
	3	Where Do You Stand?	31
PART II	K	nowing Your Stakeholders	45
	4	What Do Administrators Want?	49
	5	What Does the Community Want?	63
	6	What Do Teachers Want?	77
	7	What Do Students Want?	95
PART III	T	hinking Bigger	113
	8	How Does Advocacy Develop Leadership?	117
	9	How Do You Get a Larger Perspective?	133
	10	Does This Really Work?	149
	Аp	ppendix: Web Resources	163
	Ind	dex	165

## INTRODUCTION

Why did we write *Being Indispensable?* Primarily, it was to raise awareness that twenty-first-century learning *requires* school librarians to be leaders. The world has changed, and what you do has become more critical than ever. However, too many school librarians have not been proactive in their buildings, and there has been an ongoing disconnect between what *you* know you do and what administrators and teachers think you do.

This lack of understanding, especially in an economic downturn, has led to severe cuts and elimination of positions. Many wonder if school librarians have become an endangered species. You no longer have an option about becoming an indispensable building leader. Your students and your job depend on it.

Our previous book, *New on the Job*, covered the basics that every school librarian should master in order to be comfortable and successful. *Being Indispensable* is the advanced course. Keeping your job, particularly in tough times, requires a deeper understanding and a commitment to doing it better—and differently. By following these suggestions and recommendations, you can become so invaluable that no one would consider eliminating your position.

Think of this text as a cookbook. You never use all the recipes. Choose those ideas that interest you the most, and begin implementing your plan for success.

Being Indispensable is about leadership and advocacy as well as about knowing and modeling the latest educational trends. Instead of obsessing about why your very small piece of the educational world is not working and you deserve better, you need to have compassion and empathy for all your colleagues from the top down—from superintendent to custodian—and recognize that everyone is struggling and having a hard time and that you are not their personal target.

However, you can do everything in this book and do it well and still find your job in jeopardy. Sometimes a decision is made at a higher level by people who don't know what you are doing no matter how much you are respected in your building. Sometimes budgets have shrunk so much that there is really no alternative for the school board. You may still be able to save your job, how-

**x** Introduction

ever, even under these dire circumstances, if you have mastered advocacy and built a strong base of support. In large districts where remote superintendents make decisions, principals can have tremendous authority for their own buildings regarding how their budget will be spent, thereby saving your job. You can see that you have many options. Be sure to check the web resources in the appendix for further help.

Best wishes to you in weathering this crisis as you learn to be even more efficient, effective, and indispensable!

# CHAPTER 5

### What Does the Community Want?

#### **Parents**


- Elementary School
- Middle School
- High School

**Business Owners** 

The Public Library

Community or Other Colleges

Other Community Members



The community covers a broad spectrum, and, though relatively homogenous in many areas, comprises diverse interests. Although districts to a greater or lesser degree seek to cultivate residents and business owners, voters or those who are or can be vocal are of primary concern to you. You will not be able to reach everyone, nor is it a good use of your time to try. Therefore, focus on target groups, selecting from those most likely to support you and any others with whom you can build relationships.

Parents form the most significant core of this subset. They are the ones to whom you have the easiest access and are the most likely to have strong opinions on the schools and, if you can get the word out, the SLP. In many places they seem to run the schools.

The business community is often overlooked by school librarians but not by the administration. Business owners are a powerful group when energized. Making contacts with them is not always easy, but there are various ways to reach them.

Recognizing that all libraries share common interests, it is wise to become familiar with your counterparts in the public library. Although you do not want anyone to think that what you do can be subsumed within the public library, you do want to show the benefits of cooperation. If there is a college in your area, particularly if you are at the high school level, you can bring greater depth to your program by forming a connection there.

What remains is the rest of the community. For the most part, the people in this group are relatively apathetic about the schools. You need to keep their presence in the back of your mind, as they are often the ones who rise up to defeat the budget and cause tremendous harm to your SLP.

#### **PARENTS**

In some communities, they dominate the school and are highly active, but generally parents range from a small, very involved core to those who, at best, focus only on their own children's individual situations. How they view the system and what they want from it tends to vary with their child's grade level. Because they all have a personal connection to the school and are rarely ignored by the administration, they can be your best allies or become an opposing force.

#### **Elementary School**

These are the warm, fuzzy years. Parents send their young off with a mixture of anticipation and apprehension. Although the start of school aften provides parents additional free time or the opportunity to return to work, most parents recognize that this is the first big step in a child's journey toward adulthood. Some may be saddened that they are no longer the center of their offspring's

universe. All want their children to be loved by their teachers and fear that might not happen.

The open, welcoming environment you create allows you to make each child feel special and appreciated. Although most of you have a fixed schedule and focus heavily on large-group instruction, book selection time is when you can have one-on-one interactions with students. Keep track of whom you speak with in each class so that you can eventually get to every child. Your comments and suggestions when repeated at home give parents a sense of your caring.

Parents want their children to be successful in school. How each defines success varies, but most definitions include being a top student (or at least a good one) and being accepted and liked by classmates. Parents also want their child to enjoy reading. The AASL tagline "Kids who read succeed" resonates strongly at this level, as does "Every kid succeeds @ the library."

Your job is to make sure that both of those messages are sent regularly and demonstrated often. Promote the concept that reading skills are learned in the classroom but lifelong readers are nurtured in the school library. Reading programs lasting a few months and a huge display where interested parents can see how their child or their child's class is doing get their attention and interest. Inform parents of these programs and displays in as many channels as you have available. Among your options are letters sent home announcing the program and asking for parents' cooperation, pictures on your web page showing the progress of this schoolwide activity, and an article in the school newsletter when the program ends. If you create a culminating activity that brings in the local media and parents (and administrators), so much the better.

Many parents have fond memories of storytime in libraries and want the same experience for their children. Use your website to capitalize on this support by posting what you read to the different grades. Provide a synopsis of the books. To make it easier, do a cut-and-paste from bookseller websites (giving credit, of course). Suggest simple follow-up activities whenever you can. Two or three questions or one activity, or a combination of these, will suffice.

Author visits and book fairs, even when sponsored by the parent association, give you additional avenues for sending the message while showing your expertise and the resources of the school library. Most schools make much of Read Across America, as it is sponsored by the National Education Association, but do not leave this event just to the teachers. You need to be an active participant. In addition to using the school library as a venue, after checking with your administrator, consider contacting your middle school or high school counterpart, or both, to ask whether older students can come and read to classes.

A chart showing "What I know how to do" can be used to highlight personal achievements for grades K–2. Across the top of the chart, list the skills and

behaviors that you stress. List the students' names vertically. Have the children "self-assess" when they have accomplished each skill or behavior, and fill in the box with a star. Display examples of grades 3–6 research projects, making sure to eventually include each student. On your website, announce whose work is now decorating the school library.

You are probably feeling that there is no way you will have time to do all these tasks. If you are thinking that you need to take on the whole project by yourself, you are right—there's no way. But remember one of the key points of time management: delegate. Consider having volunteers handle this chart. One can select and mount the display (knowing that you want to rotate the featured students). Another who enjoys working on the computer can update the website.

Volunteers are an important resource at the elementary level. Although it takes time to recruit and train them, and some require a certain amount of nurturing, they provide benefits that go beyond getting books shelved and in order. They are your conduit to other parents and to the community at large. Volunteers talk about their work in the school library and observe and comment on how you do your job. Do it well and they will sing your praises—and fight to the death to ensure that you remain in place. They can also inform you about issues of community concern. Pay attention and look for ways to address any issues that fall within your responsibilities.

#### It's Elementary

- 1. How can you increase your contact with parents?
- 2. How can you show parents that their child is nurtured and admired in the school library?
- 3. What skills and behaviors can indicate student success in the SLP?
- 4. What projects lend themselves to being displayed in the school library?
- 5. How will you promote these projects?

#### Middle School

Many parents have become apprehensive about how their child will fare in middle school. Stories of mean girls and general bullying have gotten widespread notoriety—with some justification. Most schools now have a zero tolerance for these behaviors, but it is harder for them to track and react to the various forms of cyberbullying. In addition to what the school is doing to prevent various forms of bullying, develop several approaches to educate and inform parents. On your website or via a newsletter, suggest websites such as that of the National Crime Prevention Council (www.ncpc.org/topics/cyberbullying), which has numerous links that explain the problem and provide training on how to deal with it. The Council also has student information at www.ncpc.org/topics/cyberbullying/cyberbullying-faq-for-teens.

Another avenue is to present a program at parent association meetings. Expand the discussion beyond online bullying to include cybersafety. If you have time or can do a follow-up presentation, talk about misinformation and propaganda that students might mistake for credible sites. Although many are blocked during the school day (have them opened for your presentation), kids are accessing these websites at home. Because you cannot be there to teach them how to validate the information, show parents what to do so they can guide their children. This information not only protects students, it also shows parents the value of your expertise. Allow time for questions. Some may suggest a topic for a future program.

Grades take on new importance for middle school parents. With high school looming and college not far beyond, they are concerned about their children's academic success and what it portends for the future. No matter the economic climate, they are beginning to recognize that we are in a global society requiring new and greater skills to compete.

You probably do not give grades, but you can help inform parents of what and how their children are learning by featuring class projects on your website. In addition to noting the grade level and teacher, highlight the information literacy skills and behaviors built into the assignment. Identify the online databases students are expected to access and note that access can be done from home.

Create an FAQ on inquiry learning, explaining what it is and why it is the twenty-first-century approach to instruction. Consider allowing parents to query you online about school library-based assignments and other questions they may have beyond what you explained in the FAQ, adding questions that reveal concerns that others might have.

Although funds are always tight, consider including a parent section in your professional collection. You might be able to get some grant money to do this from your local education foundation. Promote the service through all the available communication channels. If you cannot purchase these titles, at least prepare an annotated bibliography and share it with the public library and local bookstores. Be sure to put your name and the tagline for your SLP on the bibliography as a further promotion of your program.

#### Caught in the Middle

- 1. How effective is your school's antibullying program?
- 2. Whom do you need to contact or inform, or both, before doing a parent presentation?
- 3. What key points would you highlight in a presentation to parents?
- 4. Are there other parent concerns that you can address?
- 5. Which inquiry-based projects should be among the first you feature?

#### **High School**

At this level parents seem almost invisible. You might spot them in the principal's or guidance office primarily when their kid has gotten into some difficulty. There may not even be a parent association, because not enough people show up for meetings. They are present in greatest numbers at teacher conferences, followed by attendance at sports and other events in which their child participates.

To reach parents you need to plan strategically. During conferences, lure them into the school library with videos of various classes at work (post a sign where they register to alert them to the fact), or some other draw. For example, offer to give one-time amnesty on overdues if a student's parent stops in and picks up a well-designed, trifold brochure on what the SLP adds to student learning. Also, look for extracurricular activities you can lead that will develop a cadre of faithful parents.

Once parents are in the school library, make sure you have a message that will resonate. Recognize what is most important to them. Safety is still an issue, but they are somewhat less concerned about school bullying and more worried about what is happening on the Internet. They are aware of social networking sites, and some have their own pages on MySpace or Facebook, depending on which site their kid uses. Usually their child will not "friend" them, so they still don't know what is happening.

The presentation on cybersafety recommended for middle school is a good idea at this level as well. If there is no parent association, consider offering a special program on some evening (with administrative approval) or at parent conferences. If possible, hold it either immediately before or after the scheduled conference time. The new problem is that texting on cell phones has virtually replaced e-mail and instant messages. Although parents can select from numerous programs that monitor what happens on home computers, there are still few programs that monitor cell phones. Search for these programs under "monitoring cell phone messages" to find what is currently available.

Many parents do not like invading their children's privacy, but if they choose a program that informs users that monitoring is in progress, it is not like spying. The amount of sexually explicit exchanges on cell phones, both verbal and graphic, makes this a topic parents need to discuss with their children. To more fully bring the point home, show them NetLingo's list of "Top 50 Internet Acronyms Parents Need to Know" at www.netlingo.com/top50/acronyms-for-parents.php.

The other significant want of high school parents is for their son or daughter to get into a good college, or, in some cases and locations, be ready for a well-paid job in industry. The latter is becoming more difficult to accomplish without some postsecondary education. Many parents, however, do not realize they want their children to get through college successfully *in four years*. Few are aware that the average student now takes six years to graduate, and nearly half the entering freshmen do not graduate at all. In addition, parents have no knowledge of the importance of information literacy skills and, awed by the tech-savvy skills of their children, do not perceive any need to teach them anything related to the Internet.

To get your core message across that the range of competencies included in AASL's *Standards for the 21st-Century Learner* is vital and that the SLP is an essential component to their children's future success, you will need to funnel it through the college issue. In cooperation with your school's guidance department (more on this in chapter 6), plan programs on using school library resources to select colleges and be accepted by them. Although many will purchase the various compendiums giving college information, few can acquire them all, while you have these as well as additional material on writing entrance-winning essays and other related topics.

In the course of these presentations, introduce the frightening statistics. Parents quickly appreciate that six years of college costs over 50 percent more than the traditional four (because tuition goes up every year). From there you can make the point that these students are college-eligible but not college-ready. The skills, attitudes, and behaviors addressed in the AASL national standards and therefore in the SLP provide the critical thinking necessary for them to be successful and graduate on time.

Depending on the amount of time you have, you might also want to explore with parents the fact that knowing how to search the Internet or use technology is not the same thing as having the ability to evaluate credibility and select relevant information. Once you have proven to them the value you bring and how you directly contribute to student success, they become the allies you need. If you ever question their power, check out the success story of the Spokane (Washington) moms at www.schoollibraryjournal.com/article/CA6590045.html.

#### **Going Higher**

- 1. What will you do to bring parents into the school library during conferences?
- 2. What club or other activity can you advise?
- 3. Besides presentations, what vehicles do you have available to send your message to parents?

#### **BUSINESS OWNERS**

The small-business owners in your community tend to live there. As a result, they have a double agenda. On the one hand, they want schools to thrive because successful schools make the town or area (in larger locations) a favorable place to live. This feature tends to result in more business. On the other hand, they do not want their taxes to go up.

Before determining how you can address business owners' wants, you need to consider whether it is a good use of your time, because this group is hard to reach. If you know local business owners, certainly you want to send messages to them that match their needs, but you should not be actively pursuing them. This does not mean you should ignore opportunities when they fall into your lap.

For instance, at the high school level the school library might be used for a visit from the chamber of commerce or local realtors. Rather than complaining about having to close off a section of your facility (or close it entirely) while they are there, prepare a fact sheet or brochure highlighting key points. Your key message is "What the SLP Does for Our Community."

In the brochure or on the fact sheet, prominently include your tagline and mission and vision statements. Select statistics that go beyond circulation figures to include collaborative units or, at lower grades, the number of stories read in a given month. List top examples of twenty-first-century skills learned through the SLP.

Look for ways to partner with businesses, making owners more aware of what you do, but make sure the partnership connects with your program. Readings at local bookstores are one way to reach out without too great an investment of time. You can have your brochure available by the cash register.

With administrative approval, see if any businesses are willing to help sponsor an author visit. In addition to a big sign announcing the fact, try to get the local media to cover the event. The coverage will give the business some free publicity. Even better, when people help you, they become committed to your success.

Once you have made some good contacts, you might be able to address the Rotary or Kiwanis clubs, or both. Because they meet during the day, you would

have to be excused in order to attend, but most administrators can support this. They might even join you. This is your chance to let club members know that the SLP is a cost-efficient means of improving student learning, which increases scores on high-stakes tests. These scores tend to be heavily reported within the state and show that your community is a great place to live and raise children.

Again, you do not want to commit too much of your time to this segment of the population, but you should stay aware of it and be ready to promote your program here as well. Remember, some of these business owners may serve on the board of education and even more of them are likely to be parents. They often look for graduates to become their employees. They have a stake in a quality education; be sure they know you are a major contributor to it.

#### **Business Sense**

- 1. What contact do you have with the local business community?
- 2. Which businesses might want to sponsor an event in the school library?
- 3. What statistics and other information will you put in a brochure for business owners?

#### THE PUBLIC LIBRARY

If you are not a community resident, you may not have much contact with the public library, but you and the librarians there have many common interests. The financial well-being of your town or city affects your budgets. The board of education has oversight in the schools, while a board of trustees does the same for the public library. Both boards are made up of locals. In many places the superintendent of schools is an ex officio member of the board of trustees.

You deal with a similar problem in that people mistake clerks for professionals and do not appreciate the need for a college education, let alone advanced degrees, to perform your job. Additionally, you serve much of the same clientele. Students, parents, and teachers living in the district to a greater or lesser extent are public library users. You both promote reading and literacy and often benefit from a state or regional consortium for your electronic databases.

Given these many commonalities, it is foolish not to work together to achieve your similar purposes. The divide that exists may arise from some envy on the part of public librarians and fears from school librarians. In general, the pay scale for teachers—and therefore school librarians—is higher than that of public librarians. They sometimes feel that they put in more hours and work more than the traditional 180-day school year, and yet receive a much lower salary. On the other hand, the jobs of school librarians in some locations are being threatened by cost-cutting attempts that seek to merge the public library and the school library.

A great deal of this distrust can be eliminated or minimized by more contact enabling both librarians to get to know each other better and finding ways to show the community the advantage of your working together as separate institutions. Visits by the children's librarian to the elementary school library happen in some places, usually in preparation for the summer reading program, but these should occur more often so that children recognize that person as a friendly face.

In addition, you should invest some of your time in after-school visits to the public library. You need to know what it looks like, what the collection contains, and what databases are available to students. Resource sharing is another area of cooperation. If you do not have interlibrary loans, look into setting them up with the public library. You can even, with approval, lend your material for student use over the summer.

Although it requires some legal paperwork (fingerprinting and possibly filing for a substitute license), look into the possibility of switching jobs for a day once or twice during the school year. Better than anything, this gives both you and the public librarian an understanding of the different demands your jobs place on both of you. Your time at the public library is an opportunity to present yourself to the general public and promote the SLP.

Just as you are often caught unaware by an assignment, so is the public library. Get in the habit of calling your counterpart as soon as you realize that students are working on a particular topic. Although this is a one-way effort, it builds a positive bridge between the two institutions, and you stand a better chance of having teachers inform you of an upcoming project if they know you are alerting the public library as well.

If your school has a summer reading list, make sure you send copies to the public library. Do the same for any bibliographies you prepare for teachers and students. In locations that hold Battle of the Books competitions, make sure the children's librarian is given the titles as soon as possible.

Ask if you can put up a poster or announcement of events in the school library, whether it is a book fair, a poetry slam, or a schoolwide reading activity. Even if the public is not invited to these events, you can follow up with pictures that show how the SLP is expanding students' love of literature and broadening their horizons. These photos become another medium for you to communicate your messages to the community.

The more you and the public librarian(s) work together, the easier it is to define what makes each of you unique. Look for opportunities to highlight these qualities for the community. You want people to realize that the public library's responsibility is to *everyone*, while your priorities are the students and the curriculum, which includes a strong instructional role. As awareness grows, there will be fewer attempts to put the school library under the auspices of the public library.

#### **Your Public Face**

- 1. Who is your counterpart at the public library?
- 2. What programs does the public library offer that you should be sharing with your students and faculty?
- 3. What material do you have that you can share with the public library?
- 4. Think of past research units. How could cooperation with the public library have improved them?

#### **COMMUNITY OR OTHER COLLEGES**

Just as you need to make connections with the public library, high school librarians should reach out to community college librarians. After all, your seniors will be their freshmen. If there is a four-year college in the area, contact it as well.

You want to do this for several reasons. Although colleges do not get their funding from the community, it is wise to take the comments of Jim Rettig, past president of ALA, to heart. During his presidential year he promoted the concept of the library ecosystem, saying,

I think of our school, public, academic, and other types of libraries as parts of an integrated library ecosystem. If one part of the system is threatened or suffers, the entire system is threatened and suffers. Libraries offer incredible lifelong learning opportunities. No one type of library can deliver learning opportunities from cradle to grave. But through our library ecosystem we offer these opportunities in abundance.<sup>2</sup>

From a survival perspective alone, making this alliance is a good idea, but there is more at stake. Libraries transform communities and, by working together, you can make it happen in your location.

After meeting with the college librarians, see if you can arrange to have one of them address a faculty or parents' meeting, or both. The concern about students not being prepared to meet the academic requirements of college will ring far truer when it comes from someone who deals with overwhelmed freshmen. You then have the opportunity to show how the SLP, in collaboration with teachers, can ensure that your graduates are ready to meet the demands of higher education.

Although the message seems most logical at the high school level, parents and teachers need to recognize that you cannot impart all these skills in the last few years. The thinking habits necessary must be developed from the earliest grades. That is the reasoning behind the Interdivisional Committee on Information Literacy of the American Association of School Librarians and the Association

of College and Research Libraries. The joint committee's focus is on preparing students beginning in kindergarten.

Your relationship with local college librarians should expand over time. Consider a field trip to the college library with a talk from the staff there. Students generally are unprepared for its size and even more taken aback by the Library of Congress system rather than the familiar Dewey Decimal system. The array of databases is staggering to them, as is the large number of students not much older than they are working quietly on research.

The field trip can have even more positive results if a freshman or sophomore can talk with the high school students about what challenged her most when she started college and how she dealt with it. For those who had not planned on going on to higher learning, the visit can be inspirational. Do a follow-up conversation with your students to assess what they learned and what they still want to know.

Explore the possibility of allowing high school students to use the college library. See if they can be permitted to borrow books. This privilege is not as much of an issue in those districts where eleventh and twelfth graders take courses at local colleges.

After establishing ongoing communications between you and the college librarians, suggest an idea that will be a real wake-up call for your students. Have term papers that were graded by the subject teacher submitted (without comments or grade) to a willing college professor. The difference between the two evaluations will send a message better than anything you can say.

Report on these visits and projects on your website. Some might even merit coverage by the local media. As your school and community see the benefits of this connection, they will also place a high value on the SLP.

#### **Higher Education**

- 1. How many colleges are in your area?
- 2. Have you ever visited their libraries and met the librarians?
- 3. Which group would most benefit from a talk by a college librarian?
- 4. Which of the projects described would you most want to bring to your students?

#### OTHER COMMUNITY MEMBERS

What remains constitutes the majority of the residents. Neither parents of schoolchildren nor local business owners, they have little if any connection to the school system. Despite their number, they would not be included in this discussion if it were not for places where school budgets or tax levies come up for a vote. Most of the time this group does not bother to vote in these elections, but they will turn out when they want to defeat the budget or levy. This is the only opportunity people have to object directly to being taxed. They cannot vote on the national, state, county, or municipal budgets. When they are angry at rising property and other taxes, community members are likely to make their displeasure known at the only place they can.

As a specific group to target, this one is mainly out of your reach. For the most part, you must leave it to the administration and the education association to work on getting the budget or levy passed. You have neither the resources nor the available time to raise voters' awareness of the importance of the SLP.

However, if you have had frequent coverage in local media outlets, you will begin to appear on the radar of residents. Many are public library patrons, and your work there might get noticed. (It is also one reason why art teachers display their students' work in the public library.) Displaying the name and tagline of your school library at various events creates a positive image. Should the day come when your program is under a potential threat, these community members might support a larger, more proactive group seeking to preserve what they know is essential to students' success.

#### **KEY IDEAS**

- Focus on groups most likely to support you and your program, but be aware of all members of the community.
- Recognize that parents of elementary, middle, and high school children have different wants.
- Use a variety of communication channels to reach parents.
- Plan presentations to address parents' concerns and interests.
- Design a brochure or fact sheet to highlight information of interest to business owners.
- Develop an ongoing connection with your counterpart in the public library and work together to support each other's programs.
- Reach out to college librarians in your area, seeking opportunities to better prepare students for the demands of higher education.
- Be a presence in your community.

#### **Notes**

- 1. Education Trust: Press Room, "Empty Caps and Gowns," www.edtrust.org/dc/press-room/press-release/empty-caps-and-gowns-new-analysis-reveals-deep-problems-in-the-graduatio.
- 2. Jim Rettig, "The Library Ecosystem at Work," www.ala.org/ala/issuesadvocacy/advocacy/advocacyuniversity/additup/about/abt\_2.cfm.

# **INDEX**

A	superintendents, 50, 52-53, 152-153
AASL (American Association of School	supervisors, 50, 60-62
Librarians)	Adobe Systems Inc., 155
Affiliate Assembly, 135	advocacy
Empowering Learners, 6, 28, 125	developing skills, 114–115
Essential Functions, 136	importance of, 118–119
Information Power, 7, 28, 125	library as vehicle for message, 129–131
marketing assistance, 124	nonverbal messages, 128-129
Partnership for 21st Century Skills and, 155	OELMA campaign, 141–143
political involvement, 139	reading handwriting on the wall, 152–154
on role of libraries, 12, 73	staying on message, 126–128
on School Library Month, 122	strategic planning and, 119
Standards for the 21st-Century Learner, 4–6,	telling stories, 119–121
11, 27–29, 69, 136, 156	three-step approach, 121–126
staying on message and, 127	Washington Moms campaign, 140–141
taglines, 65	See also leaders/leadership; relationship building
virtual committee members, 23	AECT (Association for Educational
on vision statements, 19	Communications and Technology),
accounts payable secretary, 55	136
Achieving National Board Certification for	ALA (American Library Association)
School Library Media Specialists	Campaign for America's Libraries, 124
(Dickinson), 158	Learning4Life plan, 29
action plans, 37, 152	National Library Legislative Day, 139, 142
active listening, 23, 25	Office for Intellectual Freedom, 51
ADA (Americans with Disabilities Act), 90	on relationship building, 73
administrators	on role of libraries, 12
board of education, 50-51	See also AASL (American Association of
central office staff, 50, 53-55	School Librarians)
department chairs, 50, 60–62	American Association of School Librarians, 122
principals, 50, 52, 55–59, 152–153	ASCD (Association for Supervision and
reading handwriting on the wall, 152–154	Curriculum Development), 56, 79, 155
as stakeholders, 46	assessment process
stress management and, 154	analyzing successes, 151–152

checking external surroundings, 33–34 identifying key people, 33–34 personal strategic planning, 34–36 for program environment, 143–145 program strategic planning, 36–38 self-assessment, 32–33 stress management and, 154 SWOT analysis, 143–145 time management and, 38–44	relationship building with, 64, 73–74 student interest in, 106 communication leaders and, 23 marketing programs and, 123–124 nonverbal messages, 128–129 project management and, 43 with stakeholders, 23 staying on message, 126–128
Association for Library Service to Children,	community
108	business owners, 64, 70–71
Association of College and Research Libraries,	colleges, 64, 73–74
73–74	other members, 64, 74–75
author visits, 108–109	parents, 64–70
authority versus leadership, 16–17	political arena, 137–140
В	public library, 64, 71–73
Bacon, Francis, 143	as stakeholders, 46
BAG (Big Audacious Goal)	community colleges. <i>See</i> colleges confidentiality, leaders and, 24
personal strategic planning and, 34–36	core values, 11
program strategic planning and, 36–37	creativity, leaders and, 24
vision and, 18	criticism, handling, 25
Barker, Joel Arthur, 38	cyberbullying/cybersafety, 66–68
Battle of the Books competitions, 72	
board of education, 50–51	D
	1.0.1
body language, 128–129	defining your mission
body language, 128–129 book fairs, 108	defining your mission claiming your territory, 4–5
book fairs, 108	claiming your territory, 4–5
book fairs, 108 branding statements, 9–10, 65 Brooks-Young, Susan J., 27 Brunkan, Lisa Layera, 140	claiming your territory, 4–5 developing elevator talk, 12–13 highlighting core values, 11 taglines for, 9–10
book fairs, 108 branding statements, 9–10, 65 Brooks-Young, Susan J., 27 Brunkan, Lisa Layera, 140 bullying, 66–67	claiming your territory, 4–5 developing elevator talk, 12–13 highlighting core values, 11 taglines for, 9–10 writing mission statement, 5–8
book fairs, 108 branding statements, 9–10, 65 Brooks-Young, Susan J., 27 Brunkan, Lisa Layera, 140 bullying, 66–67 business administrators, 54	claiming your territory, 4–5 developing elevator talk, 12–13 highlighting core values, 11 taglines for, 9–10 writing mission statement, 5–8 delegation
book fairs, 108 branding statements, 9–10, 65 Brooks-Young, Susan J., 27 Brunkan, Lisa Layera, 140 bullying, 66–67	claiming your territory, 4–5 developing elevator talk, 12–13 highlighting core values, 11 taglines for, 9–10 writing mission statement, 5–8 delegation leaders and, 25
book fairs, 108 branding statements, 9–10, 65 Brooks-Young, Susan J., 27 Brunkan, Lisa Layera, 140 bullying, 66–67 business administrators, 54	claiming your territory, 4–5 developing elevator talk, 12–13 highlighting core values, 11 taglines for, 9–10 writing mission statement, 5–8 delegation leaders and, 25 time management and, 43
book fairs, 108 branding statements, 9–10, 65 Brooks-Young, Susan J., 27 Brunkan, Lisa Layera, 140 bullying, 66–67 business administrators, 54 business community, 64, 70–71, 121	claiming your territory, 4–5 developing elevator talk, 12–13 highlighting core values, 11 taglines for, 9–10 writing mission statement, 5–8 delegation leaders and, 25 time management and, 43 Dell, 155
book fairs, 108 branding statements, 9–10, 65 Brooks-Young, Susan J., 27 Brunkan, Lisa Layera, 140 bullying, 66–67 business administrators, 54 business community, 64, 70–71, 121  C calming techniques, 155	claiming your territory, 4–5 developing elevator talk, 12–13 highlighting core values, 11 taglines for, 9–10 writing mission statement, 5–8 delegation leaders and, 25 time management and, 43 Dell, 155 department chairs, 50, 60–62
book fairs, 108 branding statements, 9–10, 65 Brooks-Young, Susan J., 27 Brunkan, Lisa Layera, 140 bullying, 66–67 business administrators, 54 business community, 64, 70–71, 121  C calming techniques, 155 central office staff, 50, 53–55	claiming your territory, 4–5 developing elevator talk, 12–13 highlighting core values, 11 taglines for, 9–10 writing mission statement, 5–8 delegation leaders and, 25 time management and, 43 Dell, 155 department chairs, 50, 60–62 Dickinson, Gail, 158
book fairs, 108 branding statements, 9–10, 65 Brooks-Young, Susan J., 27 Brunkan, Lisa Layera, 140 bullying, 66–67 business administrators, 54 business community, 64, 70–71, 121  C calming techniques, 155 central office staff, 50, 53–55 challenges to materials, 50–51	claiming your territory, 4–5 developing elevator talk, 12–13 highlighting core values, 11 taglines for, 9–10 writing mission statement, 5–8 delegation leaders and, 25 time management and, 43 Dell, 155 department chairs, 50, 60–62 Dickinson, Gail, 158 Digital Storytelling tool, 83
book fairs, 108 branding statements, 9–10, 65 Brooks-Young, Susan J., 27 Brunkan, Lisa Layera, 140 bullying, 66–67 business administrators, 54 business community, 64, 70–71, 121  C calming techniques, 155 central office staff, 50, 53–55 challenges to materials, 50–51 cocurricular programs, students and, 109–	claiming your territory, 4–5 developing elevator talk, 12–13 highlighting core values, 11 taglines for, 9–10 writing mission statement, 5–8 delegation leaders and, 25 time management and, 43 Dell, 155 department chairs, 50, 60–62 Dickinson, Gail, 158 Digital Storytelling tool, 83 diligence, leaders and, 24
book fairs, 108 branding statements, 9–10, 65 Brooks-Young, Susan J., 27 Brunkan, Lisa Layera, 140 bullying, 66–67 business administrators, 54 business community, 64, 70–71, 121  C calming techniques, 155 central office staff, 50, 53–55 challenges to materials, 50–51 cocurricular programs, students and, 109– 111	claiming your territory, 4–5 developing elevator talk, 12–13 highlighting core values, 11 taglines for, 9–10 writing mission statement, 5–8 delegation leaders and, 25 time management and, 43 Dell, 155 department chairs, 50, 60–62 Dickinson, Gail, 158 Digital Storytelling tool, 83 diligence, leaders and, 24 distance learning, 145
book fairs, 108 branding statements, 9–10, 65 Brooks-Young, Susan J., 27 Brunkan, Lisa Layera, 140 bullying, 66–67 business administrators, 54 business community, 64, 70–71, 121  C calming techniques, 155 central office staff, 50, 53–55 challenges to materials, 50–51 cocurricular programs, students and, 109– 111 collaboration	claiming your territory, 4–5 developing elevator talk, 12–13 highlighting core values, 11 taglines for, 9–10 writing mission statement, 5–8 delegation leaders and, 25 time management and, 43 Dell, 155 department chairs, 50, 60–62 Dickinson, Gail, 158 Digital Storytelling tool, 83 diligence, leaders and, 24
book fairs, 108 branding statements, 9–10, 65 Brooks-Young, Susan J., 27 Brunkan, Lisa Layera, 140 bullying, 66–67 business administrators, 54 business community, 64, 70–71, 121  C calming techniques, 155 central office staff, 50, 53–55 challenges to materials, 50–51 cocurricular programs, students and, 109– 111 collaboration demonstrating relationship building, 73	claiming your territory, 4–5 developing elevator talk, 12–13 highlighting core values, 11 taglines for, 9–10 writing mission statement, 5–8 delegation leaders and, 25 time management and, 43 Dell, 155 department chairs, 50, 60–62 Dickinson, Gail, 158 Digital Storytelling tool, 83 diligence, leaders and, 24 distance learning, 145
book fairs, 108 branding statements, 9–10, 65 Brooks-Young, Susan J., 27 Brunkan, Lisa Layera, 140 bullying, 66–67 business administrators, 54 business community, 64, 70–71, 121  C calming techniques, 155 central office staff, 50, 53–55 challenges to materials, 50–51 cocurricular programs, students and, 109– 111 collaboration demonstrating relationship building, 73 with teachers, 80–81, 83–84	claiming your territory, 4–5 developing elevator talk, 12–13 highlighting core values, 11 taglines for, 9–10 writing mission statement, 5–8 delegation leaders and, 25 time management and, 43 Dell, 155 department chairs, 50, 60–62 Dickinson, Gail, 158 Digital Storytelling tool, 83 diligence, leaders and, 24 distance learning, 145 dress/wardrobe, 128
book fairs, 108 branding statements, 9–10, 65 Brooks-Young, Susan J., 27 Brunkan, Lisa Layera, 140 bullying, 66–67 business administrators, 54 business community, 64, 70–71, 121  C calming techniques, 155 central office staff, 50, 53–55 challenges to materials, 50–51 cocurricular programs, students and, 109– 111 collaboration demonstrating relationship building, 73 with teachers, 80–81, 83–84 time management and, 43	claiming your territory, 4–5 developing elevator talk, 12–13 highlighting core values, 11 taglines for, 9–10 writing mission statement, 5–8 delegation leaders and, 25 time management and, 43 Dell, 155 department chairs, 50, 60–62 Dickinson, Gail, 158 Digital Storytelling tool, 83 diligence, leaders and, 24 distance learning, 145 dress/wardrobe, 128  E Educational Leadership magazine, 56
book fairs, 108 branding statements, 9–10, 65 Brooks-Young, Susan J., 27 Brunkan, Lisa Layera, 140 bullying, 66–67 business administrators, 54 business community, 64, 70–71, 121  C calming techniques, 155 central office staff, 50, 53–55 challenges to materials, 50–51 cocurricular programs, students and, 109– 111 collaboration demonstrating relationship building, 73 with teachers, 80–81, 83–84	claiming your territory, 4–5 developing elevator talk, 12–13 highlighting core values, 11 taglines for, 9–10 writing mission statement, 5–8 delegation leaders and, 25 time management and, 43 Dell, 155 department chairs, 50, 60–62 Dickinson, Gail, 158 Digital Storytelling tool, 83 diligence, leaders and, 24 distance learning, 145 dress/wardrobe, 128

80/20 rule, 41 Eisenberg, Mike, 140 elementary schools parent considerations, 64–66 student considerations, 97–101 teacher considerations, 78–81 elevator talk, 12–13 ELL (English as a second language) teachers, 78, 88–89 empathy, leaders and, 25 Empowering Learners (AASL), 6, 28, 125 empowerment, leaders and, 25	inquiry learning, 67 International Reading Association, 119 Internet filtering access to, 51 middle school teachers and, 83 searching the, 69 i-Skills exam (ETS), 6 ISTE (International Society for Technology in Education), 26–27, 136–137  K Kiwanis club, 70	
-	L	
F		
Family Literacy nights, 82	Lance, Keith Curry, 140	
filters, Internet, 51	lawsuits	
flexibility, leaders and, 23	board of education and, 50–51	
food policies in libraries, 106	superintendents and, 52	
Ford Motor Company, 155	leaders/leadership	
Fund Our Future Oregon, 141	authority versus, 16–17	
futurecasting, 145–146	creating vision statements, 18–20	
G	developing skills, 114–115	
	personal characteristics of, 24–26	
George Lucas Educational Foundation, 79	professional skills of, 22–24	
global citizenship, 83	qualities of, 17–18	
graphic novels, 104	reading handwriting on the wall, 152–154	
guidance counselors, 78, 91–92, 105	standards in, 26–29	
н	See also advocacy	
Hartzell, Gary, 140	learning disabilities, 54, 90–91	
high schools	Learning4Life plan, 29	
_	LEGO Group, 155	
parent considerations, 68–70 student considerations, 105–107	listening, active, 23, 25	
· ·	literacy coaches, 78, 81–82	
teacher considerations, 78, 84–88	M	
higher education. <i>See</i> colleges		
Hill, Denette, 140	Making Technology Standards Work for You  (Prooks Young) 27	
humor, sense of, 25–26	(Brooks-Young), 27	
I	marketing plans	
ICT (information and communication	developing, 123–124	
technology), 6, 157	public relations versus, 124	
ILILE (Institute for Library and Information	taglines and, 10	
Literacy Education), 142	Maxwell, John C., 46	
ILS (integrated library systems), 122	McBurney, Susan, 140	
INFOhio network, 142	Microsoft, 146, 156	
Information Power (AASL), 7, 28, 125	middle schools	
111/01111111111 1 OWEI (AASL), /, 20, 123	parent considerations, 66–68	

student considerations, 103-104	parents
teacher considerations, 78, 82-84	of elementary school students, 64–66
mission, defining your. See defining your	of high school students, 68–70
mission	of middle school students, 66–68
mission statements	as stakeholders, 120
clarifying priorities, 6	Pareto's Principle, 41
personal strategic goals and, 35	Partnership for 21st Century Skills, 6, 142,
for principals, 56	155–157
sample, 7–8	passion, leaders and, 25
vision statements versus, 18	persistence, leaders and, 24
writing, 5–6	personal strategic planning, 34–36
	perspective setting
N	assessing programs, 143–145
national associations, 135-137	making larger connections, 145–146
National Board Certification, 157-159	at national level, 135–137
National Crime Prevention Council, 67	political considerations, 137–140
National Library Legislative Day, 139, 142	at state level, 134–135
NBPTS (National Board for Professional	successful campaigns, 140–143
Teaching Standards), 157–158	philosophy statements, 11
NEA (National Education Association), 65,	Pink, Daniel H., 119
138, 155	planning. See strategic planning
NetLingo website, 69	political arena, 137–140
NETS (National Educational Technology	principals
Standards)	reading handwriting on the wall, 152–153
about, 136	relationship building with, 50, 52, 55–59
demonstrating integration, 53	vision statements for, 56
as leadership standard, 26–27, 155–156	professional associations
New on the Job (Toor and Weisburg), 11, 18,	at national level, 135–137
109, 121, 129	political considerations, 137–140
New York Times, 145	at state level, 134–135
NJASL (New Jersey Association of School	successful campaigns, 140–143
Librarians), 134	program strategic planning, 36–38
NJLA (New Jersey Library Association), 134	project management, 42–44
No Child Left Behind (NCLB) Act, 138	promotion techniques, 121–123
nurses (school staff), 78, 92–93	property taxes, 50, 74–75
NYLA (New York Library Association), 134	public library, 71–73
, , , , , , , , , , , , , , , , , , , ,	public relations, 121–124
0	purpose versus vision, 18
OELMA (Ohio Educational Library Media	purpose versus vision, 10
Association), 141–143	R
Office for Intellectual Freedom (ALA), 51	Read Across America, 65, 108
Ohio Research Study, 142	reading teachers, 78, 81–82
OPAC (online public access catalog), 122	relationship building
	with board of education, 50–51
P	with business owners, 64, 70–71
parent association meetings, 67-68, 125	with central office, 50, 53–55

with cocurricular programs, 109–111	elevator talks and, 12-13
with colleges, 73–74	reading handwriting on the wall, 152–154
with community members, 74–75	relationship building with, 46–47, 96
with department chairs, 50, 60–62	stress management and, 154
with guidance counselors, 78, 91–92	See also specific stakeholders
with literacy coaches, 78, 81–82	Standards for the 21st-Century Learner
with nurses, 78, 92–93	(AASL)
with parents, 64–70	about, 136, 156
with principals, 50, 52, 55–59	Common Beliefs, 4–5, 11
with public library, 71–73	on leadership standards, 27-29
reading handwriting on the wall, 152–154	parent relationship-building and, 69
with special programs, 107–109	writing mission statements, 6
with stakeholders, 46–47, 96	star teachers, identifying, 33
stress management and, 154-155	state associations, 134–135
with students, 96–107	storytelling, advocacy and, 119-121
with superintendents, 50, 52-53	strategic planning
with supervisors, 50, 60–62	advocacy and, 119
with teachers, 78–91	personal, 34–36
with volunteers, 66	program, 36–38
See also advocacy	stress management and, 154
responsibility for failure, 23	time management and, 42–44
Rettig, Jim, 73	vision and, 18
risk taking, leaders and, 23	stress management, 154–155
Rotary club, 70	students
•	cocurricular programs, 109-111
S	elementary school, 97–101
Scholastic Library Publishing, 12	high school, 105-107
The School Librarian's Workshop, 82	intermediate, 101–102
School Libraries Work!, 12, 56	middle school, 103–104
School Library Journal, 82	reality check, 150
School Library Month, 120, 122	special programs, 107–109
self-assessment, 32–33	as stakeholders, 46, 96
Sesame Workshop, 156	stress management and, 154
Six Senses, 119	telling compelling stories, 120
SKILLS Act, 139	superintendents
Skype service, 83	reading handwriting on the wall, 152–153
Smart Briefs newsletter, 79	relationship building with, 50, 52–53
social networking websites, 68, 137	supervisors, 50, 60–62
special education	SWOT analysis, 143–145
administrator considerations, 54	
teacher considerations, 78, 90-91	Т
special programs, students and, 107-109	taglines, 9-10, 65
speech patterns, 129	tasks, time-based, 41–42
stakeholders	teachers
advocacy and, 119	elementary school, 78-81
communicating with, 23	ELL, 78, 88–89

guidance counselors and, 78, 91–92, 105 high school, 78, 84–88 literacy coaches, 78, 81–82 middle school, 78, 82–84 nurses and, 78, 92–93 reading teachers, 78, 81–82 special education, 78, 90–91 as stakeholders, 46, 120 stress management and, 154	time-based tasks, 41–42 to-do lists, 40–41, 43 tracking sheets, 39–40 to-do lists, 40–41, 43 Toor, Ruth, 11, 18, 109, 121, 129 tracking sheets, 39–40 troublemakers, identifying, 33 trustworthiness, leaders and, 24
supervisory contact with, 60	u
technology	universities. See colleges
ICT and, 6, 157 integrating, 53, 56 middle school teachers and, 83 project management and, 43 reality check, 150 standards for, 26–29 stress management and, 154 test scores parent interest in, 67 principal interest in, 55–56 reality check, 151 supervisor interest in, 60–61	Verizon, 156 vision statements creating, 18–20 mission statements versus, 18 personal strategic goals and, 35 for principals, 56 sample, 20–22 VoiceThread tool, 83 volunteers in schools, 66
teacher interest in, 79, 85–86 tickler messages, 43 time management add-on activities, 41 importance of, 38–39 professional periodicals and, 79 successful planning, 42–44 tickler messages, 43	W The Wall Street Journal, 145 Washington Library Media Association, 141 Washington Moms campaign, 140–141 webcams, 83 Weisburg, Hilda K., 11, 18, 109, 121, 129 A Whole New Mind (Pink), 119


#### You may also be interested in




**New on the Job: A School Library Media Specialist's Guide to Success:** From job search strategies and discovering your work philosophy to the nitty-gritty details of creating acceptable use policies, this resource serves as a wise mentor for new school library media specialists.



Libraries Got Game: Aligned Learning through Modern Board Games: From promoting the idea of designer board games to teachers and administrators to aligning specific games to state and national education standards, this book will help you build a strong collection that speaks to enhanced learning and social development and is just plain fun.



Serving Boys through Readers' Advisory: Based on more than twenty years' experience working to get boys interested in reading, Michael Sullivan now offers his first readers' advisory volume. With an emphasis on nonfiction and the boy-friendly categories of genre fiction, the work offers hundreds of suggested titles, booktalks, and lists to help turn boys into rabid readers.



Protecting Intellectual Freedom in Your School Library: Tailored to the school library, this title presents a number of scenarios in which intellectual freedom is at risk and includes case studies that provide narrative treatment of common situations arising in school libraries; motivating ways to prepare new hires for handling intellectual freedom issues; sidebars throughout the book that offer sample policies, definitions of key terms, and analysis of important statutes and decisions; and detailed information on how to handle challenges to materials in your collection.

#### Order today at www.alastore.ala.org or 866-746-7252!

ALA Store purchases fund advocacy, awareness, and accreditation programs for library professionals worldwide.

**IN CLEAR AND PRACTICAL LANGUAGE,** this book empowers school librarians by helping them

- Understand what other stakeholders in a school need and want
- Demonstrate their importance to administrators, teachers, and parents
- Plan strategically in both their personal and professional lives
- Master important tools like advocacy and marketing


Making the case for the vital role school librarians play in learning, this book gives readers all the strategies they need to become the kind of leader their school can't do without.

#### You may also be interested in









www.alastore.ala.org





AMERICAN LIBRARY ASSOCIATION

w w w . a | a s t o r e . a | a . o r g **50 E. Huron St. | Chicago, IL 60611 1.866.SHOPALA (1.866.746.7252)**